UNITED STATES SECURITIES AND EXCHANGE COMMISSION

WASHINGTON, D.C. 20549

FORM 8-K	

CURRENT REPORT

Pursuant to Section 13 or 15(d) of the Securities Exchange Act of 1934

Date of Report (Date of earliest event reported): January 13, 2021

ACUTUS MEDICAL, INC. (Exact name of Registrant as Specified in Its Charter)

Delaware (State or Other Jurisdiction of Incorporation)

001-39430 (Commission File Number)

45-1306615 (IRS Employer Identification No.)

2210 Faraday Ave., Suite 100, Carlsbad, CA (Address of Principal Executive Offices)

92008 (Zip Code)

Registrant's Telephone Number, Including Area Code: (442) 232-6080

	Not Applicable (Former Name or Former Address, if Changed Since Last Report)								
Chec	Check the appropriate box below if the Form 8-K filing is intended to simultaneously satisfy the filing obligation of the registrant under any of the following provisions:								
	Written communications pursuant to Rule 425 under the Securities Act (17 CFR 230.425)								
	Soliciting material pursuant to Rule 14a-12 under the Exchang	ge Act (17 CFR 240.14a-12)							
	Pre-commencement communications pursuant to Rule 14d-2(l	b) under the Exchange Act (17	CFR 240.14d-2(b))						
	Pre-commencement communications pursuant to Rule 13e-4(o	c) under the Exchange Act (17	CFR 240.13e-4(c))						
Secu	rities registered pursuant to Section 12(b) of the Act:								
	Trading Title of each class Symbol(s) Name of each exchange on which registered								
	Common Stock, par value \$0.001 AFIB The Nasdaq Stock Market LLC								
	indicate by check mark whether the registrant is an emerging growth company as defined in Rule 405 of the Securities Act of 1933 (§ 230.405 of this chapter) or Rule 12b-2 of the Securities Exchange Act of 1934 (§ 240.12b-2 of this chapter).								

Emerging growth company \boxtimes

If an emerging growth company, indicate by check mark if the registrant has elected not to use the extended transition period for complying with any new or revised financial accounting standards provided pursuant to Section 13(a) of the Exchange Act. \Box

Item 2.02. Results of Operations and Financial Condition.

On January 13, 2021, Acutus Medical, Inc. (the "Company") issued a press release announcing preliminary results for the fourth quarter and year ended December 31, 2020. A copy of the press release is furnished with this report as Exhibit 99.1.

Item 7.01 Regulation FD Disclosure

The Company will present at the 2021 J.P. Morgan Healthcare Conference on Wednesday, January 13, 2021, at 7:00 A.M. Pacific Time. A live webcast of the presentation, which will contain information regarding the Company, including the Company's priorities for 2021, will be available at https://ir.acutusmedical.com/. A replay will be available on the Company's website following the presentation. The Company's written presentation materials for the conference, have been posted to the Company's website. Such written presentation is also furnished as Exhibit 99.2 to this Current Report on Form 8-K. The information set forth in Exhibit 99.2 is incorporated herein by reference and constitutes a part of this report.

This information is furnished pursuant to Item 2.02 and Item 7.01 of Form 8-K promulgated by the Securities and Exchange Commission (the "SEC") and shall not be deemed to be "filed" with the SEC for the purposes of Section 18 of the Securities Exchange Act of 1934, as amended (the "Exchange Act"), or otherwise subject to the liabilities of that section, nor shall it be deemed to be incorporated by reference in any filing under the Securities Act of 1933, as amended, or the Exchange Act, except as expressly set forth by specific reference in such filing. By filing this Current Report on Form 8-K and furnishing this information, the Company makes no admission as to the materiality of any information contained in this report.

Please refer to the press release attached hereto as Exhibit 99.1 and to page 2 of the presentation attached hereto as Exhibit 99.2 for a discussion of certain forward-looking statements included therein and the risk and uncertainties related thereto.

Item 9.01 Financial Statements and Exhibits.

(d) Exhibits.

Exhibit Number	Description	
99.1 99.2	Press release dated January 13, 2021 Presentation by Acutus Medical, Inc. dated January 13, 2021	

SIGNATURES

Pursuant to the requirements of the Securities Exchange Act of 1934, the registrant has duly caused this report to be signed on its behalf by the undersigned thereunto duly authorized.

Date: January 13, 2021

Acutus Medical, Inc.

By: /s/ Gary W. Doherty

Gary W. Doherty Chief Financial Officer



Acutus Medical Reports Preliminary, Unaudited Fourth Quarter and Full Year 2020 Results

Carlsbad, Calif. – January 13, 2021 – Acutus Medical, Inc. ("Acutus") (Nasdaq: AFIB), an arrhythmia management company focused on improving the way cardiac arrhythmias are diagnosed and treated, today reported preliminary unaudited revenue results for the quarter and full year ended December 31, 2020.

Preliminary Fourth Quarter and Full Year Results:

- Preliminary unaudited revenue is expected to be in the range of \$2.4 million to \$2.6 million for the fourth quarter of 2020, a 259% to 289% increase over the same quarter last year.
- Preliminary revenue for the full year 2020 is expected to be in the range of \$8.3 million to \$8.5 million, a 193% to 200% increase over full year 2019 revenue.
- Worldwide installed base of second generation AcQMap consoles increased to 51 as of December 31, 2020, up from 37 at the end of the prior quarter bringing the total installed base of AcQMap consoles to 58 as of December 31, 2020.
- Mapping procedural growth of over 35% versus prior quarter, in spite of COVID-19 impacts.

"During the fourth quarter, we made important progress across virtually all aspects of our business. This included the expected continued installed base build; rapid release of key enhancements on many elements of our product line; our first approval to initiate an IDE indication trial as negotiated with the FDA; continued strong momentum with our global marketing partnership with Biotronik; and significant regulatory approvals allowing us to market our novel left heart access products and our state-of-the-art force sensing ablation system into CE Mark governed geographies" said Vince Burgess, President & CEO of Acutus. "As a result, we are well positioned to deliver on our strategy of providing the large and fast growing EP market with a truly comprehensive and highly differentiated EP product line. As with many procedurally-based medtech companies, during the quarter we experienced significant business disruptions at many hospitals due to renewed pandemic concerns and procedural slowdowns/shutdowns in all of our key geographies. Based on the trends we are seeing, we expect these COVID-related headwinds to continue at least into the first half of 2021. During these challenging times, our efforts remain focused on continuing to build our installed base and driving positive customer experiences, which we believe will position the company for rapid share growth and revenue expansion when pandemic headwinds soften."

Acutus Medical to Present at J.P. Morgan Healthcare Conference

Vince Burgess, President & CEO of Acutus Medical, will present at the J.P. Morgan Healthcare Conference on Wednesday, January 13, 2021 at 10:00 AM Eastern Time / 7:00 AM Pacific Time. A live webcast of this event, as well as an archived recording, will be available in the Investors section of Acutus' website at www.acutusmedical.com.

About Acutus Medical

Acutus Medical is an arrhythmia management company focused on improving the way cardiac arrhythmias are diagnosed and treated. Acutus is committed to advancing the field of electrophysiology with a unique array of products and technologies which will enable more physicians to treat more patients more efficiently and effectively. Through internal product development, acquisitions and global partnerships, Acutus has established a global sales presence delivering a broad portfolio of highly differentiated electrophysiology products that provide its customers with a complete solution for catheter-based treatment of cardiac arrhythmias. Founded in 2011, Acutus is based in Carlsbad, California.



Caution Regarding Forward-Looking Statements

This press release includes statements that may constitute "forward-looking" statements, usually containing the words "believe," "estimate," "project," "expect" or similar expressions. Forward-looking statements inherently involve risks and uncertainties that could cause actual results to differ materially from the forward-looking statements. Factors that would cause or contribute to such differences include, but are not limited to, the finalization of our financial statements and the related audit by our independent registered public accounting firm for our year ended December 31, 2020, the Company's ability to continue to manage expenses and cash burn rate at sustainable levels, continued acceptance of the Company's products in the marketplace, the effect of global economic conditions on the ability and willingness of customers to purchase its systems and the timing of such purchases, competitive factors, changes resulting from healthcare policy in the United States, including changes in government reimbursement of procedures, dependence upon third-party vendors and distributors, timing of regulatory approvals, the impact and duration of the coronavirus (COVID-19) pandemic and our response to it, and other risks discussed in the Company's periodic and other filings with the Securities and Exchange Commission. By making these forward-looking statements, the Company undertakes no obligation to update these statements for revisions or changes after the date of this release, except as required by law.

Investor Contact:
Caroline Corner
Westwicke ICR
D: 415-202-5678
caroline.corner@westwicke.com


Holly Windler
M: 619-929-1275
media@acutusmedical.com



- This presentation contains forward-looking statements. All statements other than statements of historical facts contained in this presentation, including statements regarding our future results of operations and financial position, business strategy, prospective products, availability of funding, ability to maintain existing, and establish new, strategic collaborations, licensing or other arrangements, the scope, progress, results and costs of developing our products or any other future products, the potential market size and size of the potential patient populations for our products, the timing and likelihood of success of obtaining product approvals, plans and objectives of management for future operations, the scope of protection we are able to establish and maintain for intellectual property rights covering our products, and future results of anticipated products, are forward-looking statements. These statements involve known and unknown risks, uncertainties and other important factors that may cause our actual results, performance or achievements to be materially different from any future results, performance or achievements expressed or implied by the forward-looking statements. Because forward-looking statements are inherently subject to risks and uncertainties, some of which cannot be predicted or quantified and some of which are beyond our control, you should not rely on these forward-looking statements as predictions of future events. The events and circumstances reflected in our forward-looking statements may not be achieved or occur and actual results could differ materially from those projected in the forward-looking statements. Except as required by applicable law, we do not plan to publicly update or revise any forward-looking statements contained herein, whether as a result of any new information, future events, changed circumstances or otherwise.
- This presentation concerns anticipated products that are or are expected to be under clinical investigation and which
 have not yet been approved for marketing by the U.S. Food and Drug Administration (FDA). No representation is made
 as to these products' safety or effectiveness for the purposes for which it is being or will be investigated.



Investment Highlights





ACUTUS



Global Electrophysiology ("EP") Ablation Market



~\$5.7 Billion

~1.1 million ablation procedures

Global 2019 EP ablation supplies market (1) (2)

Annual growth rate of ablation procedures worldwide since 2016 (1)



Key drivers of the arrhythmia epidemic



Progressive disease, function of aging



Western lifestyle



Increasing utilization of self monitoring devices



Well established reimbursement in developed markets

(1) Based on internal Company estimate (2) Market size reflects disposable products

ACUTUS Global Electrophysiology ("EP") Ablation Market

		2019 prevalence (1)	Number of procedures in 2019 (1)	2019 market size (1)(2)	Current market challenges
	Atrial Fibrillation (AF) Atrial Fibrillation	30.0mm	475,000	\$3.4bn	 Difficult to map Long and unpredictable procedures (2-6hrs) Patients often need a repeat procedure
Normal Sinus Rhythm	Supraventricular Tachycardias (SVTs) Atrial Flutter	17.1mm	516,000	\$1.7bn	Often unable to locate the source of arrhythmia Current technologies cannot address 40-60% of SVT patients who also have AF (1)
-hababababab	Ventricular Tachycardias (VT) Ventricular Tachycardia	5.5mm	90,000	\$0.6bn	 Unstable and aggravated by contact with the ventricular wall Long and unpredictable procedures (2-6hrs)
	l	~52.6mm	~1,081,000	~\$5.7bn	The K

Attractive ~\$5.7bn market for electrophysiology products that has grown ~13% annually since 2016 (1) (2)

(1) Based on internal Company estimates (2) Market size reflects disposable products



Efficient, Effective Treatment of Complex Arrhythmias Remains Elusive Persistent Atrial Fibrillation Example

Lack of Progress, Standardization



- · No real improvement in outcomes for decades (Persistent AF) (1)
- No agreement on best ablation strategies
- Industry still looking for answers

Patients



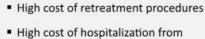
- High therapy failure rates
- ~50% of ablations for Persistent AF result in recurrence within 12 months (2)



- Antiquated platforms not able to diagnose unstable arrhythmias
- Long procedures with unpredictable durations
- · Physical toll on physicians

Payors

complications





- Drug therapy → low success rates and
- increased risk of adverse side effects (1)

Our Vision — Lead the Field of Guided Ablation Therapy for Cardiac Arrhythmias Comprehensive Suite of Highly Differentiated Products for EP

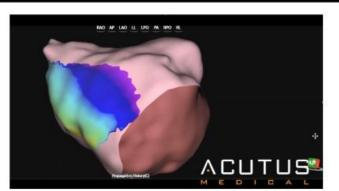


* Partnerships

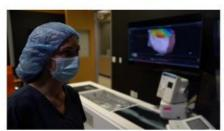
† Development, not currently marketed



ACUTUS Acutus' Guided Ablation Therapy Platform Whole Heart Chamber Mapping in Under 3 Minutes









ACUTUS



Whole-Chamber Views of Complex Rhythms in Under 3 Minutes Full Function System -- Individualized for Physicians and Patients



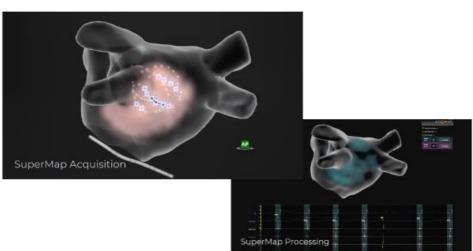
Ultrasound Anatomy

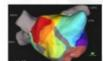


Vein Build Tool



SuperMap **Automated Processing**





Isochronal Local Activation Time Map



Propagation History Map



Conventional **Contact Map**

ACUTUS



Why Is the Market Less Than 5% Penetrated? (1) How and Where Acutus Can Add Value / Solve Problems

		Anna Promotor		March 1	aventricular Tachyca	A William	
		Atrial Fibrillation		Supre	rdias		
Impediments To Penetration	Paroxysmal Afib Persistent Afib		Long Standing Persistent Afib	Atypical Flutter	Complex Other Atria Tachycardia Arrhythmia		Ventricular Tachycardia (Research) ⁽²⁾
	~23%	~15%	~6%)	− Remaining ~48	%	~8%
ong Procedures							
Procedures of Unpredictable Duration							
Poor Outcomes at Ablation							
Extreme MD Skill Required							
General Cardiologists Reluctant to Refer							

Percentages above based on company estimates of ~1,081k WW electrophysiology procedures in 2019 including 475k atrial fibrillation procedures (of which 53% were for paroxysmal atrial fibrillation, 33% were for persistent atrial fibrillation and 14% were for long-standing persistent atrial fibrillation), 516k SVT procedures and 90k VT procedures

(1) Based on Internal Company estimates (2) AcQMap catheter is not currently indicated for use in the ventricle



Acutus Comparative Outcomes for Persistent AF* Meaningful Clinical Improvement vs. Stagnant Standard of Care

Variable	Acutus UNCOVER AF 12M [1] N = 127	Biosense PRECEPT 15M [2] N = 381	AtriCure CONVERGE Endo Only 12M [3] N = 51	AtriCure CONVERGE Convergent 12M [3] N = 102	Abbott STAR AF II PVI 12M ^[4] N = 61	Abbott STAR AF II PVI + CFAE 12M N-244	Abbott STAR AF II PVI + Lines 12M N-244
	culation: Arrhythmi d Electrophysiolog						
Patient Population	Persistent AF	Persistent AF	1 1 1 1 1 1 1 1 1 1 1 1 1 1 1 1 1 1 1	ong-Standing ent AF		Persistent AF	
Re-ablation allowed in "blanking period"	None	3 - 6 Months	None	None	3 Months	3 Months	3 Months
Freedom from AF > 30 s after one procedure, with or without AAD	73%	NR	51%	71%	61%	54%	50%
Freedom from AF > 30 s after multiple procedures, with or without AAD*	93%	NR	NR	NR	79%	70%	70%
reedom from AF/AT/AFL > 30 s after one procedure, with or without AAD	69.2%	61.7%	49%	65.7%	52%	48%	44%

UNCOVER AF (AcQMap): We believe fundamentally different mapping approach & therapy strategy (non-contact mapping & map/treat/re-map strategy) leads to improved success rates

Williams et al: Charge Density Magging for Atrial Fibrillation: Circ Archythm Electrophysiol. 2019;12:e007233.

1. Interiors of all Charge Centry mapping on man interiors. An Amylon Decompagnate. 2015; 12 controls.

2. Manager M, or al, Principlant strait finishing abilition abilition with central force serving cathods: The prospective multicenter PRECEPT Trial. JACC: Clinical Electrophysiology (2000).

3: De Lurgio D et. al; Hybrid Convergent Procedure: Epicardial and Endocardial Addition for the Treatment of Paralitation -CONVERCE Rendominad Controlled Crimical Trial Results, HRS Late-Breaking Cirical Trials (2020)

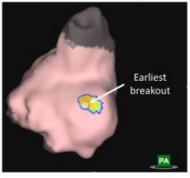
4: Verma A, et al. Approaches to Cethelic Ablation for Persistent Ablat Fibrillation N Lings J Med 2016; An income comparisons are difficult due to difference in the detailed effectiveness outcome delicitions.

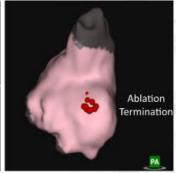
NR = Not Reporter



- Atrial tachycardias (AT) can be observed following up to 25%⁽¹⁻⁶⁾ of AF ablation procedures
- Prior studies have reported average procedure times of 4-7 hours⁶ in follow-up ablation procedures to remedy these tachycardias
- In a "first use" study published in the Journal of Interventional Cardiac Electrophysiology, the Acutus SuperMap algorithm was used in 7 consecutive AT patients to successfully identify and ablate ALL areas of clinical significance?
- Mean procedure time was 56.4 minutes (+/- 12.1 minutes)⁷

Case Example: Procedure Time 48 minutes
Post-ablation patient was non-inducible





The authors concluded that SuperMap proved "safe, fast and feasible in identifying and guiding ablation in the setting of regular atrial tachycardias following index AF Ablation"

1 Cytian ber 1. Frond-printed southerform by spile Brotispiers connect sensity is and in all criminal impactances (MCCC). Cit (Biomagninous), 2971. Tiggs (tits, aug/10.10)(1999; pp. 2016.12.003.

1. Cytian ber 1. Frond-printed southerform by spile Brotispiers in approximation (MCCC). Cit (Biomagninous) are connected as a contraction of the contraction o



Our Comprehensive Portfolio and Partnerships



* Partnerships

† Development, not currently marketed




Comprehensive, Differentiated Therapy Portfolio

AcQBlate Force-Sensing Ablation Catheter and System

<u>First and only commercially available</u> irrigated force-sensing catheter in the market featuring a Gold Tip Electrode







AcQBlate FORCE RF capable today -- designed for Pulsed Field Ablation compatibility (timing TBD)



Innovation Pipeline: Pulsed Field Ablation

Pulsed Field Ablation is a promising new energy modality under investigation for cardiac ablations

WHAT IS IT?

Sequence of very short duration high voltage pulses that selectively kill tissue by irreversible electroporation delivered catheter

ADVANTAGES

SAFETY

- Ablation is non-thermal
 - Traditional ablation relies of extreme heat (RF) or extreme cold (Cryo) to kill tissue
- Selectively destroys cardiac cells
 - No / low risk of destroying tissue outside the heart (esophagus, nerves, etc.)

SPEED

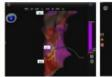
- Creates complete and durable lesions in milliseconds
 - RF ablations take 5 to 30 seconds per lesion and Cryo ablations take 3 to 4 minutes

ACUTUS' PROGRAM

We are developing flexible energy generators and a portfolio of electroporation-capable ablation catheters

- Single generator for both RF and Pulsed Field Ablation
- Force sensing, irrigated, gold-tip ablation catheter capable of delivering both pulsed field and RF energies
- Acutus pulsed field ablation program is in early stages of development with promising pre-clinical results

ELECTROPORATION LESIONS WITH FORCE SENSING, IRRIGATED, GOLD-TIP ABLATION CATHETER (PRECLINICAL DATA, PORCINI









stact voltage map at index PFA procedure and non-contact activation in

created at 14-day follow-up demonstrating

hotomicrograph showing elective cardiac cell ablatio

This presentation may include products not yet for sale in the U.S.



ACUTUS Broad, Differentiated Left Heart Access Product Line



Patient Safety & Physician Confidence

- Spring-tensioned safety needle, reduces risk to patient as well as staff
- Length-matched needle to introducer locks together

for control & ease of use



Enhanced Procedural Efficiency

- Reduced need for wire exchanges, facilitates repositioning
- For use mechanically or with RF energy







Addresses Multiple Significant High Growth Markets

- All left-sided EP ablations
- Structural heart procedures including LAA and Mitral Repair





Acutus / Biotronik International Alliance for EP

Strategic Highlights

Full Portfolio

- Each company will have a full EP portfolio in its market
- Mapping system + access + diagnostic + therapeutic catheters



- Expect to obtain access to Biotronik's digital infrastructure
 - Real-time case monitoring and review
 - Remote system diagnostics / software push



CRM Leverage

Expected to enable bundling of ablation/CRM product lines OUS

Global Reach in Developed Markets



ACUTUS



ACUTUS Stereotaxis Robot Integration and Partnership

Acutus' guided ablation therapy platform fully integrated with the Stereotaxis EP robot

· Synchronized anatomy rotation between robotics and imaging system

· Allows precise targeting of pulmonary vein and non-pulmonary vein triggers







Innovative Health® Partnership

Have a favorite? Go ahead and use it!

Acutus has partnered with Innovative Health to bring 28+ reprocessed catheters to our open platform

- More clearances for EP devices than any other reprocessing company
 - The more devices are cleared, the higher the hospital savings
- Constant flow of new clearances ensures constant growth in reprocessing savings



This presentation may include products not for sale in the U.S.

This presentation contains products that are not manufactured by Acutus Medical



ACUTUS Pure Play, Stand-Alone EP Company

Approved, highly differentiated products in many categories

















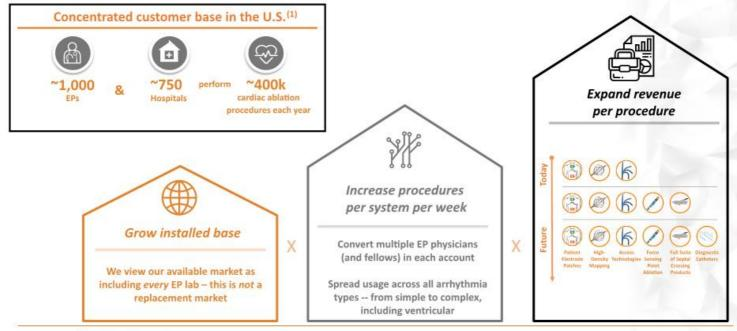


	AcQMap System	Patient Electrode Kit	Introducer	ICE Catheter	Septal Crossing	Steerable Sheath	Mapping Catheter (Contact)	Mapping Catheter (Non-Contact)	Force Sensin Ablation Catheter
US	Today	Today	Today	Today	Today	Today	1H 2021 ⁽¹⁾	Today	2H 2022 ⁽¹⁾
EU	Today	Today	Today	N/A	Today	Today	Today	Today	Today
Incremental Revenue / Procedure		1	√	1	√	1	1	1	1

(1) Anticipated timing (Future availability timelines are estimates subject to risks and uncertainties. See "Risk Factors" in the public fillings.)



Model and Key Revenue Drivers Up to \$10K (1) revenue potential for disposables / procedure



ACUTUS (1) Based on internal Company estimates

ACUTUS Top Priorities for 2021

- · Continue installed base build
- · Drive adoption and incremental revenue per case via:
 - Successful product launches of additional/improved accessory products. Launches planned for first half of 2021 include:
 - Force Sensing Ablation system in (CE markets only)
 - · Improved patch kits
 - Expanded left heart access line (septal crossing line expansion and new sheaths)
 - · Gen 2 basket mapping catheter
 - · Expanded capabilities and integration with Stereotaxis robot
 - · Conventional diagnostic catheters
 - · Continue to hire and intensively train the best therapy specialists and reps in the EP industry
 - Key papers accepted and published in persistent AF, redo AF, atrial tachycardia
- Continued commercial momentum with Biotronik global marketing alliance, Stereotaxis partnership and build momentum with Innovative Health Partnership in reprocessing
- · Commence US IDE trials for ablation system in Atrial Flutter and Paroxysmal and Persistent Atrial Fibrillation
- Complete First in Man and commence Pilot Trial for Pulsed Field Ablation and specialized VT mapping catheter

